

Applications note Gas analysis solutions

Solutions for Innovation

Gasanalysis

Gas Analysis Solutions with JEOL Mass Spectrometers GC-QMS, High performance GC-TOFMS, TG/DTA-MS System, Pyrolyzer-GC-MS System



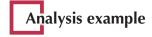
Gas Chromatograph-Quadrupole Mass Spectrometer

JMS-Q1600GC UltraQuad[™] SQ-Zeta is the 6th generation of the JEOL GC-QMS system. It is equipped with a high-capacity vacuum pumping system and the largest hyperbolic quadrupole in its class, enabling highly sensitive analysis even with large gas inflows. For example, it is suitable for GC-MS analysis using packed GC columns and direct connection with thermogravimetry (TG).

Furthermore, it is possible to analyze molecular ion of hydrogen gas (m/z 2) for quantitative analysis with high sensitivity and accuracy.

It can also be used for long-term continuous monitoring analysis over 24 hours.





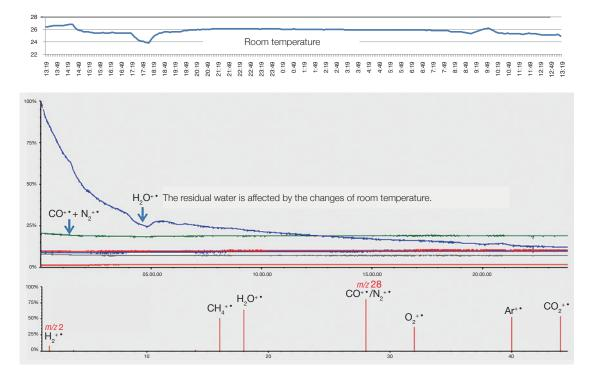
Long-term monitoring of a standard gas

Sample: 10 ppm each of H₂, O₂, N₂, CH₄, CO, Ar, and CO₂ in helium gas

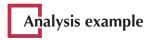
m/z 28: CO^{+·}/N₂^{+·} ⇒ Both species contribute to the peak height because they are not separated at the mass resolution of a quadrupole mass spectrometer. \Rightarrow

m/z 18: H₂O + ·

The water in the vacuum chamber and tubing has been detected.



The maximum time per measurement is 24 hours. Automatic repetitive measurements can be made for continuous monitoring over 24 hours.



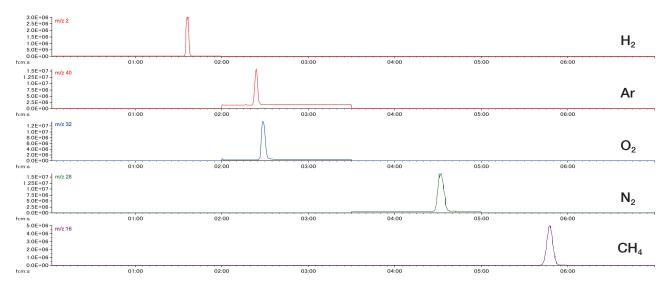
Analysis of trace hydrogen in a gas mixture using gas valve system and a megabore GC column

JEOL can offer various proposals to suit your needs, such as "ultra-trace gas analysis system" that enables analysis of trace components at ppb to sub-ppb levels by combining a gas valve system and capillary GC column or packed GC column, and "mixed gas analysis system" to measure high concentration gases.

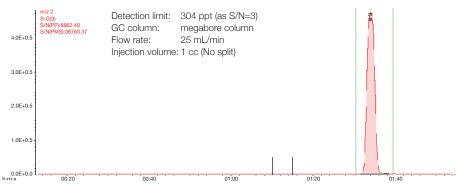
The UltraQuad[™] SQ-Zeta can also detect a ion at *m/z* 2 with high sensitivity, making it suitable for quantitative analysis of hydrogen.



Gas valve system produced by Labosoltech LLC



SIM chromatograms of gas mixture (1 ppm each component in helium gas)



SIM chromatogram of molecular ion of hydrogen (m/z 2)

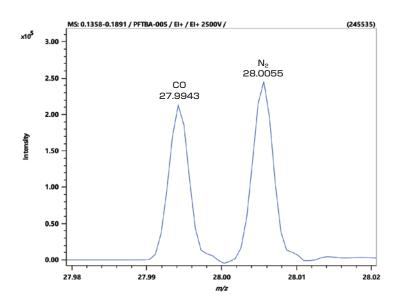
The JMS-T2000GC AccuTOF™ GC-Alpha is the 6th generation of JEOL's AccuTOFTM GC series gas chromatograph - time-of-flight mass spectrometer. The AccuTOF[™] GC-Alpha is a time-of-flight mass spectrometer that achieves ultra-high resolution and high mass accuracy compared to conventional instruments by employing an extended flight length and new ion optics, in addition to a conventional hightransmission ion transport system that does not use a radio-frequency ion guide. Coupled with the fastresponse ion detector, it provides high mass resolution and good ion peak shape even in the low m/z region. In addition to the standard Electron Ionization (EI), it can be equipped with ionization methods such as Field Ionization (FI), Photoionization (PI), and Chemical Ionization (CI), which enable a wide range of applications for volatile compounds.




JMS-T2000GC AccuTOF™ GC-Alpha

Separation of ions at *m/z* 28

Sufficient mass resolution and good peak shape are obtained to separate CO⁺⁺ and N₂⁺⁺ at m/z 28.

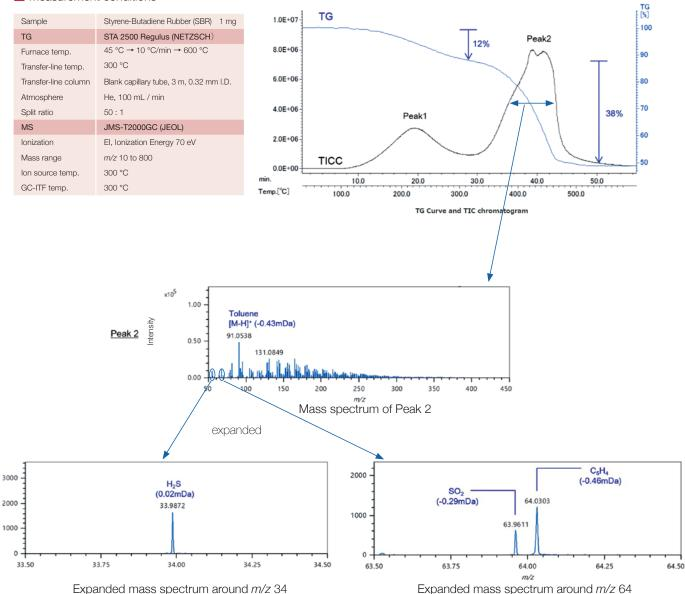




Evolved gas analysis of styrene-butadiene rubber using TG – high-resolution TOFMS

Many polymeric materials are used in a variety of products, and information on the gases evolved from them by heating is very important for evaluating the characteristics, quality, and safety of the products. Thermogravimetry – Mass Spectrometry (TG-MS) is a useful method for analyzing evolved gases from polymeric materials because it can correlate weight loss due to heating with qualitative information on evolved gases.

Here is an example of evolved gas analysis of styrene-butadiene rubber (SBR) containing a vulcanization accelerator by TG-MS method using AccuTOFTM GC-Alpha. The accurate mass of the detected ions confirmed the generation of hydrogen sulfide (H_2S) and sulfur dioxide (SO_2).



Measurement conditions

TG/DTA-MS System

The Thermogravimetry (TG) / Differential Thermal Analysis (DTA) system can observe weight loss and endothermic and exothermic reactions caused by the heating of samples. Direct connection of the TG/TDA system to a mass spectrometer allows detection and identification of components evolved from the sample.





Combination of a TOFMS and a TG/DTA(NETZSCH)

Pyrolyzer-GC-MS System

A Pyrolyzer-GC-MS System, which combines a pyrolyzer and GC-MS, is a powerful tool for the qualitative analysis of organic compounds produced by thermal extraction or pyrolysis.



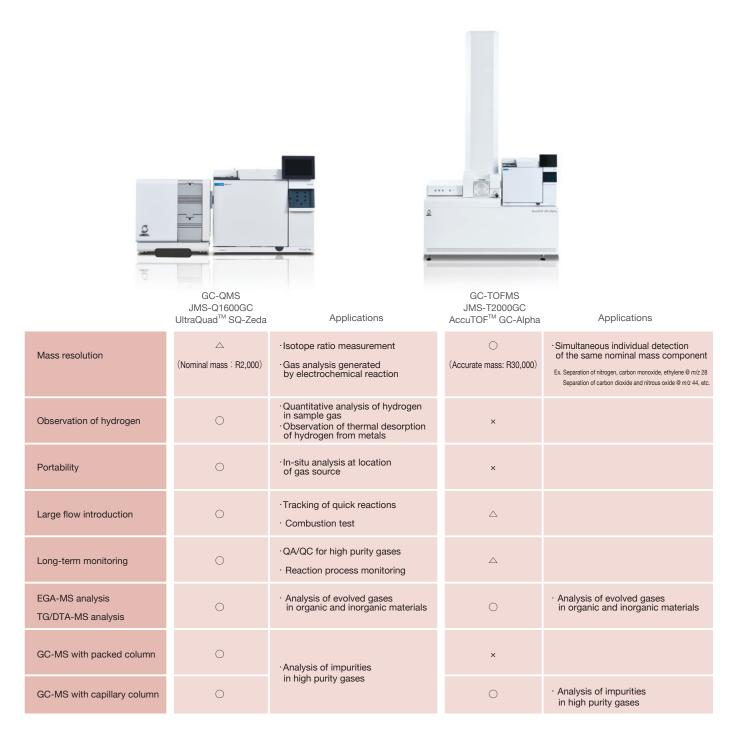
Combination of a QMS and a Multi-Functional Pyrolysis System coupled with Auto-Shot Sampler (Frontier Laboratories)



Combination of a TOFMS and a Multi-Functional Pyrolysis System (Frontier Laboratories)

Gas Analysis Solutions from JEOL

Analysis of low molecular weight gases, including those evolved from secondary batteries, biomass, ammonia combustion, polymer materials, and nuclear reactors, as well as trace impurities in high-purity gases, is becoming increasingly important. JEOL offers a wide variety of gas analysis solutions using mass spectrometers to match your research and analysis objectives.



Certain products in this brochure are controlled under the "Foreign Exchange and Foreign Trade Law" of Japan in compliance with international security export control. JEOL Ltd. must provide the Japanese Government with "End-user's Statement of Assurance" and "End-use Certificate" in order to obtain the export license needed for export from Japan. If the product to be exported is in this category, the end user will be asked to fill in these certificate forms.

JEOL Ltd.

3-1-2 Musashino Akishima Tokyo 196-8558 Japan Sales Division Tel. +81-3-6262-3560 Fax. +81-3-6262-3577 www.jeol.com ISO 9001 · ISO 14001 Certified



• AUSTRALIA & NEW ZEALAND • BELGIUM • BRAZIL • CANADA • CHINA • EGYPT • FRANCE • GERMANY • GREAT BRITAIN & IRELAND • INDIA • ITALY • KOREA • MALAYSIA • MEXICO • RUSSIA • SCANDINAVIA • SINGAPORE • TAIWAN • THAILAND • THE NETHERLANDS • UAE (Dubai) • USA

No.2101H253C(Bn)